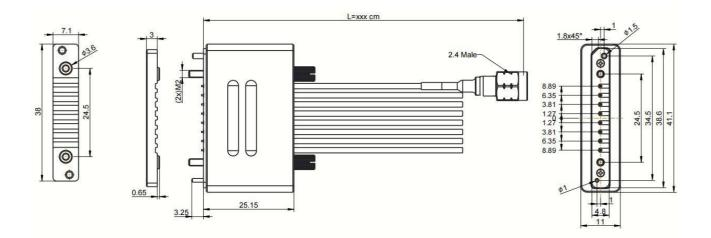
Multi-coaxial Cable Assembly Datasheet



RCM7-SD08-xxxS-6YA



Configuration

Connector 1 Type	SLC70 Male, acc.to Dloorplf internal interface
Connector 2 Type	1.85mm Male
Connector Body1	Aluminum Alloy/Anodizing
Connector Body2	Stainless steel (SUS303), Passivation
Cable Type	Low Loss Stable Phase
Cable Diameter	1.5mm

Electrical Characteristics

Impedance	50Ω
Frequency Range	DC to 67GHz
Return Loss	TBD
Insertion Loss	≤0.1dB/cm x Length (cm)+1.6dB, DC to 67GHz
Different cable phase match	±8 Degree Max

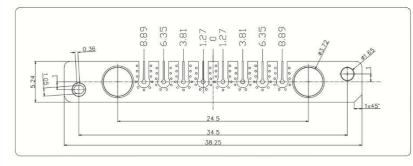
Mechanical Properties

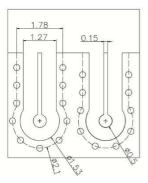
Mechanical Life	100 cycles	
Environment Data		
Working Temperature	-40℃ to +125℃	

Multi-coaxial Cable Assembly Datasheet



PCB Layout Dimensions





Notice:

The given layout is not optimized to fit all of the possible board configurations regarding RF-performance, it represents a recommendation for optimum solderability of the connector. In order to guarantee optimum high frequency properties of the connector, an RF-analysis of the connector to board translation is recommended.

Order Information

P/N	Description
RCM7-SD08-015S-6YA	Multi-coaxial Cable Assembly, SLC70(M) breakout to 1.85(M),1x8, DC to
	67GHz, length 15cm
RCM7-SD08-030S-6YA	Multi-coaxial Cable Assembly, SLC70(M) breakout to 1.85(M),1x8, DC to
	67GHz, length 30cm
RCM7-SD08-xxxS-6YA	Multi-coaxial Cable Assembly, SLC70(M) breakout to 1.85(M),1x8, DC to
	67GHz, length xxx cm

Product 3D View

